


DC/DC COVERTER BASED AUXILIARY BATTERY CHARGING SOLUTIONS 2015

-with- PURKEYS



The Challenge – Keeping Auxiliary Liftgate Batteries Charged

The performance and proper function of a liftgate depends on an adequately charged auxiliary battery pack.

The issue:

On applications where auxiliary liftgate batteries are mounted a long distance from the primary vehicle's electrical system, voltage drop will occur. In order to charge auxiliary liftgate batteries, the correct voltage must be applied to these batteries. Without the correct voltage (i.e. electrical pressure) to push the available current through the liftgate batteries, inadequate recharging will occur and the batteries will run down.

The heavy-duty commercial vehicle alternator is normally set at 14.0 volts and flat compensated. The typical vehicle's primary battery pack is maintained at approximately 13.8 volts (the difference occurs because of the voltage drop between the battery and the alternator). With this fact in mind, the starting voltage for the liftgate batteries is 13.8 volts. The circuit to charge the auxiliary liftgate batteries can be well over 60 feet (on trailer applications). All of this length and connections (including fuses) create voltage drop in the system.

Under these circumstances it is impossible to have the correct level of voltage at the liftgate batteries. This reduced voltage results in an auxiliary battery pack that is not maintained at a proper state of charge which in turn results in shortened battery life, less operating time and possible damage to the liftgates electrical components (e.g. starter solenoid, motor, switches, etc.).


The Solution – DC/DC Converter Based Charging Solutions

A DC/DC converter eliminates the above problem by amplifying (boosting) any input voltage (9 to 14) to the correct voltage necessary to charge and maintain the liftgate batteries. Additionally the DC/DC converter mitigates the impact of cold temperatures by increasing the voltage even higher. The complete solution consists of a Direct (one power source) or Select (multiple power sources) module, hardware / connection harness, and the DC/DC converter (already pre-installed and complete with battery box).

A – DIRECT[™] or SELECT[™] System



B – Different Hardware/ Connection Kits



C – DC/DC Converter Installed in Battery Box



CHARGING SOLUTIONS SELECT™ AND DIRECT™ VALUE

Direct[™] System Options Choose a single source to control and extend charge time



1	
DIRECT-01	With Dual Pole Connection
DIRECT-02	With Dual Combo Connection 50' Harness
DIRECT-03	With 7-Way Connection
DIRECT-04	For Reefer Connection or Straight Truck Application

Select[™] System Options Selects the best available from multiple sources to maximize charge time



SELECT-21	With Reefer and Dual Pole Connections
SELECT-24	With Dual Pole and 7-Way Connections
SELECT-25	With Dual Combo and 7-Way Connections
SELECT-32	With Dual Pole Combo, Reefer and 7-Way Connections

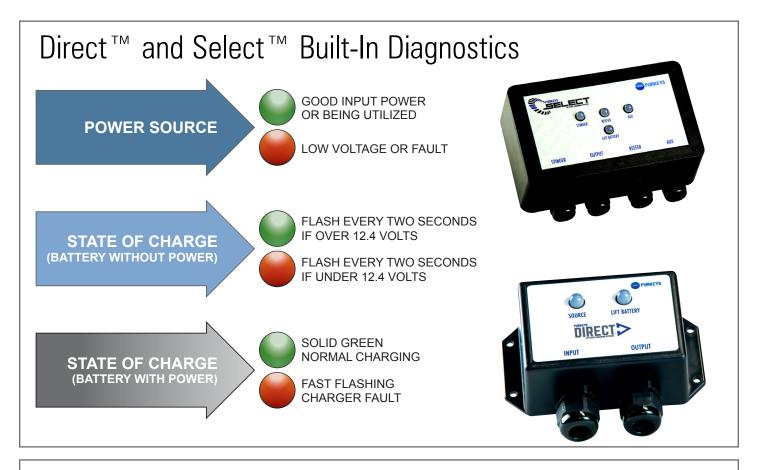
Optional System Bypass Kit*



SELECT/DIRECTThis Bypass Kit allows you to manuallyBYPASS KITbypass the DC/DC converter

* This kit is optional and can work with above "Direct & Select Trail Charger Kits" with dual pole or combo connectors.

CHARGING SYSTEM SELECTION GUIDE



Former TC-Kit to Direct[™] / Select[™] Conversion Chart





M-210-0415



MAXON LIFT CORP. 11921 Slauson Avenue Santa Fe Springs, CA 90670

www.maxonlift.com 1.800.227.4116

Purkeys 823 S. Lincoln St Lowell, AR 72745

www.purkeys.net info@purkeys.net 479-419-4800

CHARGING SYSTEM SELECTION GUIDE

Type of Vehicle			
Tractor & Trailer Straight Truck			
What is the preferred Charging Source? (note: straight truck selections end here)			
Tractor Only Tractor & Reefer Unit			
How will the tractor be connected to the trailer? (select one)			
Stinger Only (Dual)			
Stinger Only (Dual/Single Combo)			
7-Way Only			
Stinger (Dual) or 7-Way			
Stinger (Dual/Single Combo) or 7-Way			
Optional - System Bypass Switch			
Comment:			
Submitted by:			

Send this page to Maxon Customer Service for part number identification. Fax to (888) 771-7713 or email at cservice@maxonlift.com